

Empowered by Innovation



BPOE-5

Record Placement Based on Data Skew Using Solid State Drives

Jun Suzuki^{1,2}, Shivaram Venkataraman², Sameer Agarwal², Michael Franklin², and Ion Stoica²

¹Green Platform Research Laboratories, NEC, Japan ²University of California, Berkeley

Background

Integrating SSDs into data stores has been subject of much attention

Performance in random access outperforms HDDs by >100 times while that in sequential access does not

Price per byte between SSDs and HDDs differs by orders of magnitude

Device	Random 4K Read IOPS	Sequential Read BW	Price
SSD	41,000-89,000	500-550MB/s	\$1/GB
HDD	>91-118	125-156MB/s	\$0.05-0.07/GB

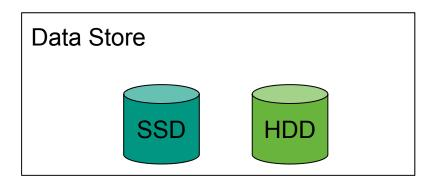


Research Motivation

Configure hybrid data store of SSDs and HDDs

Introduce data placement method between SSDs and HDDs to maximize I/O performance under constrained SSD usage

Especially, suppress sharp performance decline that happens when HDDs are randomly accessed by introducing SSDs





Related Work

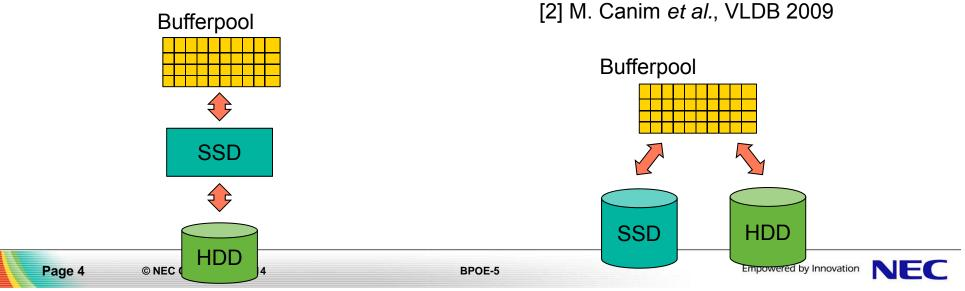
Most of work are based on reference locality

- •One uses SSDs as cache between memory and HDDs [1]
- Other places SSDs and HDDs in the same storage tier and optimizes placement of database objects [2]

Performance gain depends on data access pattern of application

Gain cannot be obtained when data are accessed for the first time

Bufferpool extension [1] M. Canim *et al.*, VLDB 2010

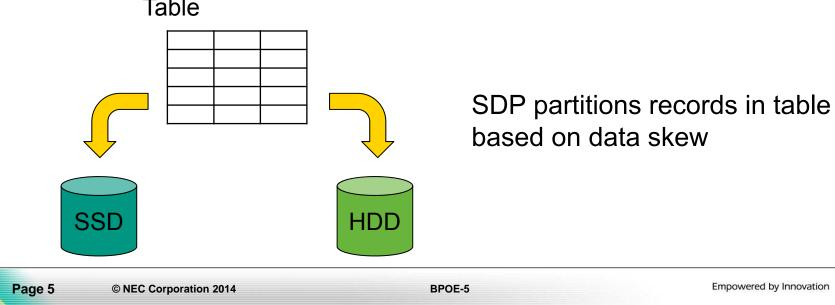


Optimize object placement

Proposal

SDP: Skew-based Data Placement

- •Data partition method between SSDs and HDDs that is based on data skew
- Orthogonal to previous methods that use reference locality
- Performance gain is stable and does not depend on application's access pattern



Table

Data Skew

$N_1 > N_2 > N_3$				
[N _{NewYork} > N _E	Berkeley		
Service Provider ID	City			
1	New York			
1	New York			
1	New York			
1	New York			
1	Berkeley			
1	Berkeley			
2	New York			
2	Berkeley			
3	New York			

#entries of values appear in one column generally has skew

e.g., suppose column is on residence of customers, big cities appear more often than small ones

- •Big city: New York
- Small city: Berkeley

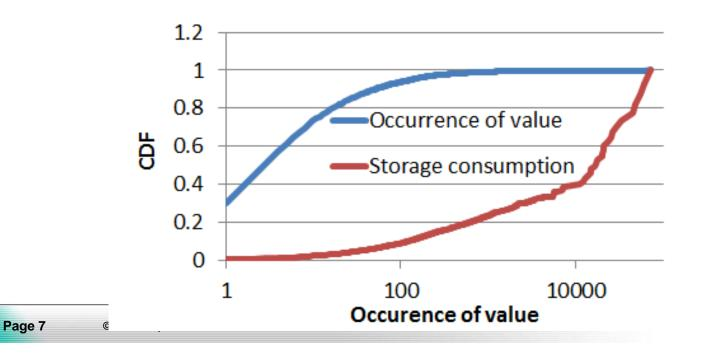
On the other hand, cardinality of small cities is large



Page 6

Data Skew in Real Case

- Log of Internet Company, Conviva
 - Table has 1,000,000 rows and 104 attributes
 - Figure: CDF of occurrence of each data value in composite key and its storage consumption
 - Composite key: (endedFlag, customerId, country, city)
 - •90% of values just appear in 6% of records
 - 5% of major values occupy 90% of records





SDP enhances performance of fetching records using indices in multi-dimensional way

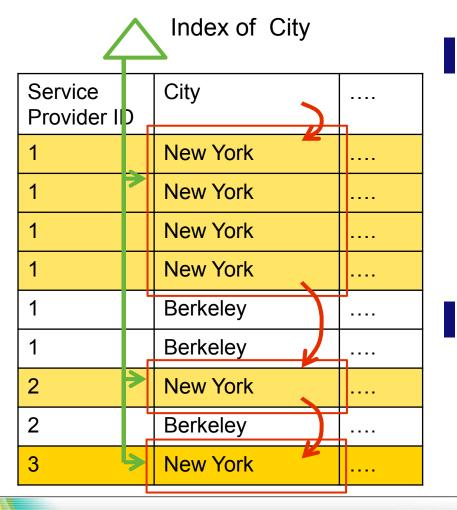
Com		
[]
Service Provider ID	City	
1	New York	
1	Berkeley	
1	Berkeley	
2	New York	
2	Berkeley	
3	New York	

Records in table are sorted by composite key consisted of columns used to fetch records

- Suppose Service Provider ID, City
- Application fetches records by using either of indices of these columns



SDP enhances performance of fetching records using indices in multi-dimensional way



© NEC Corporation 2014

Page 9

Records in table are sorted by composite key consisted of columns used to fetch records

- Suppose Service Provider ID, City
- Application fetches records by using either of indices of these columns

If whole table were stored in HDD, fetching records with "New York" using index of City requires three HDD seeks

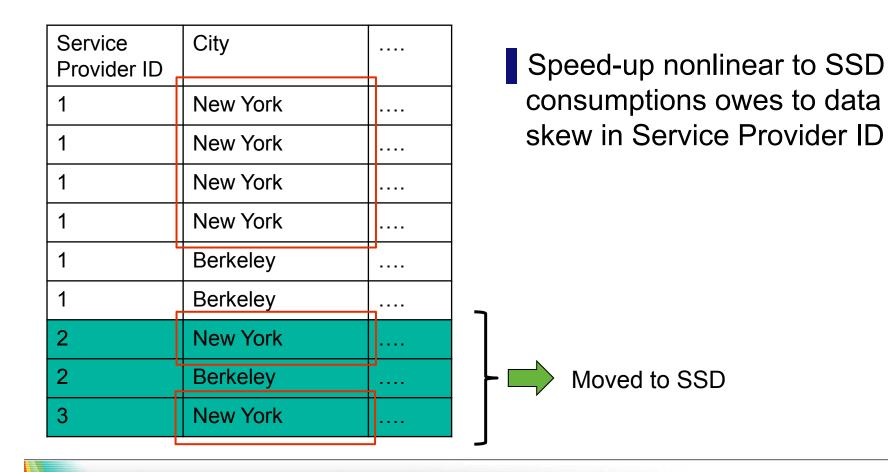
Secondary index

BPOE-5

SDP: Skew-based Data Placement 2/3

If up to three records are allowed to move to SSD, selecting records with Service Provider ID of "2" and "3" reduces two HDD seeks

Reduction of 66% seeks by moving 33% of records





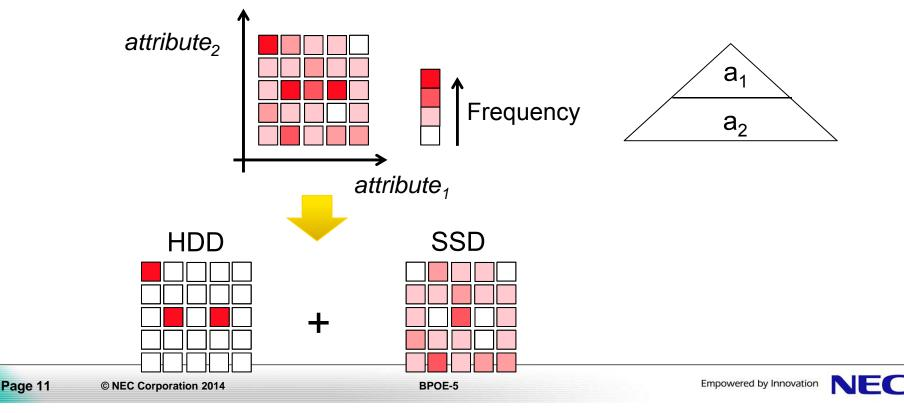
© NEC Corporation 2014

Page 10

SDP: Skew-based Data Placement 3/3

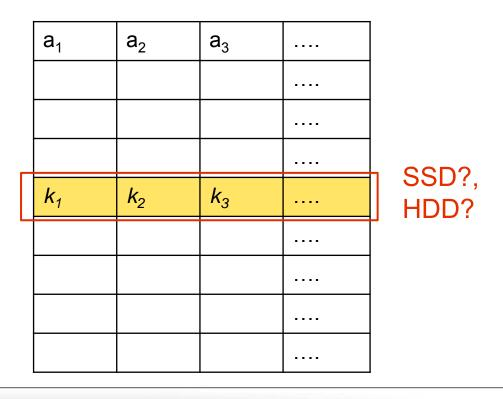
Intuitive Explanation

- Each axis in figure correspond to one of columns in composite key
- Squares represent possible value
- •Colored squares represent existing value
- By storing less frequent values in SSD, large number of colored squares are moved to SSD and random accesses in HDD are reduced



ILP (Integer Linear Programing) in Data Placement 1/3

- Suppose attributes a_1 , a_2 , a_3 are multi-dimensionally optimized to fetch records by SDP
- Selecting which records to be stored in SSD is ILP (NP-hard)
 - •Records that share specific combination of values (k_1, k_2, k_3) in those attributes are stored in the same kind of device





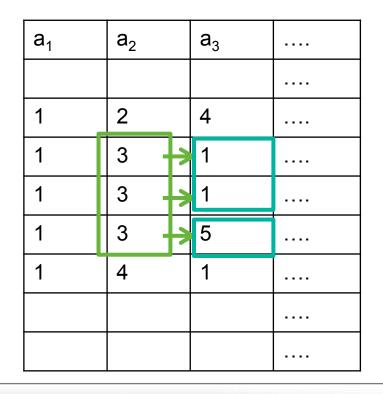
ILP in Data Placement 2/3

If, for specific value k_2 in attribute a_2 (e.g. 3), all possible value in a_3 (1, 5) are stored in SSD,

• a_2 : single seek of HDD in fetching records with k_2 =3 is reduced

• a_3 : two seeks in fetching records with k_3 =1 or 5 is reduced

In this way, hierarchical reduction of seeks is modeled

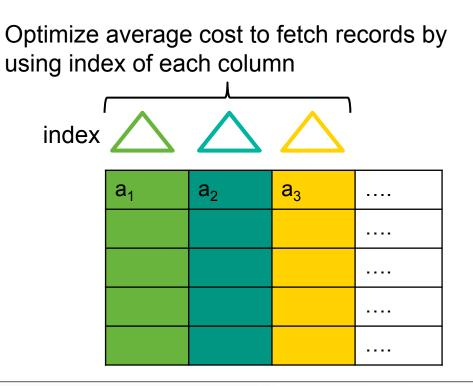




ILP Formulation 3/3

Select records stored in SSD under constraint of SSD consumption
Optimize linear combination of average cost to fetch records by using index of each column

Cost of seeks of HDD is modeled using hierarchical reduction model





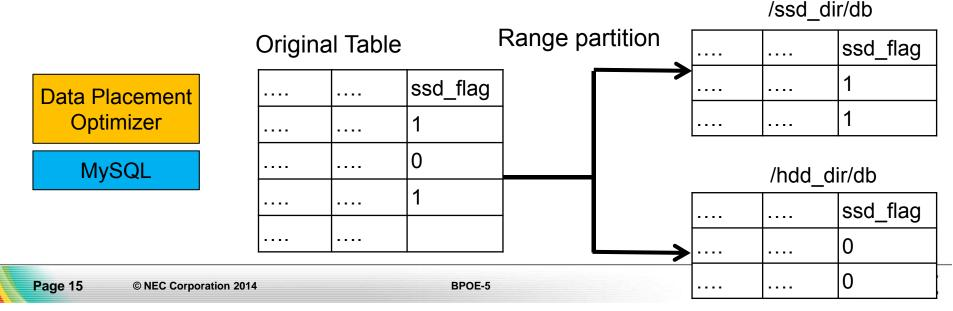
Implementation

Data Placement Optimizer

- Takes statistics of values appear in target columns
- Decides which record is stored in SSD using SDP
 - Greedy method is used to calculate ILP
 - Make new column, ssd_flag, and set it to store its record in SSD

MySQL

 Range partition function on ssd_flag is used to divide storing records between SSD and HDD



Evaluation Setup

Data: Conviva log shown in previous slide

- 104 columns, 1,062,701 records
- Record length: 2KB

Host

- 8-core Xeon
- 128GB Mem
- SATA SSD (Intel 520) and SATA HDD



Evaluation Scenarios

Cost to fetch records (selection) using index of columns targeted for optimization was evaluated

Experiment 1

- Optimized columns were combination of ones frequently used in Conviva analysis
- Records were not so much fragmented because of correlation

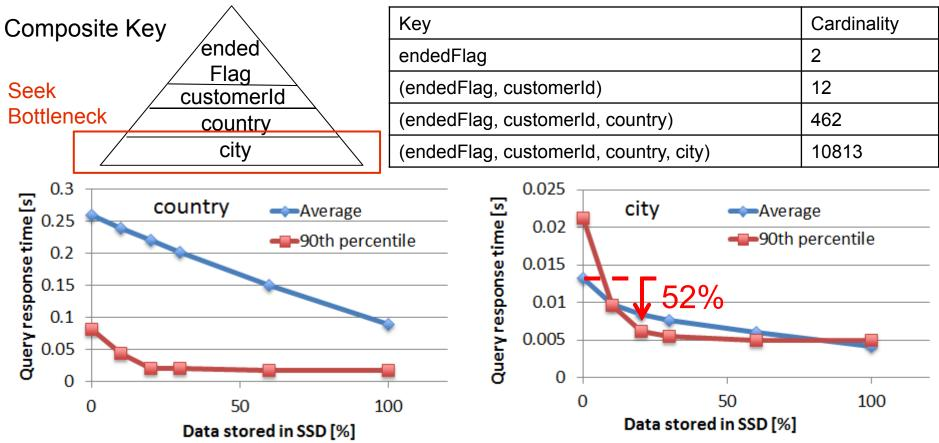
Experiment 2

• Different columns were selected so that records were fragmented more



Experiment 1: Frequently used columns for selection

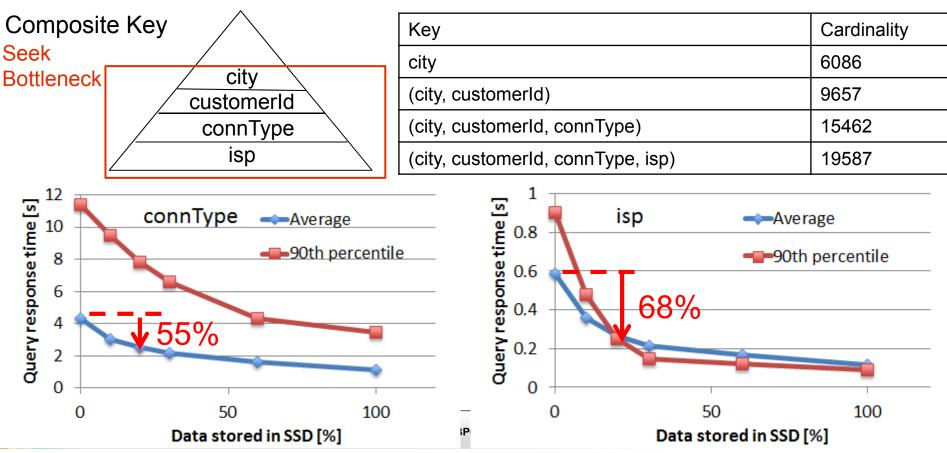
- Only city's bottleneck was seeks of HDD
 - •52% of speed-up was obtained when 20% of records were stored in SSD
 - •90th percentile was improved more, which depends on data distribution
 - Linear performance gain for country because its bottleneck was sequential read bandwidth of HDD



Experiment 2: More Fragmentation

Different columns were selected

- Length of records was halved to 1KB to increase affects of HDD seek
- Non-linear speed-up were obtained for all of columns
- 55% and 68% of speed-up were obtained for connType and isp, respectively, when 20% of records were stored in SSD



Conclusion

Proposed SDP (Skew-based Data Placement) to enhance performance of fetching records in hybrid data stores using indices in different columns

•Unlike caching, its performance is stable

Evaluation showed speed-up that is nonlinear to SSD consumption

Future work

- Compare performance of SDP and other methods based on reference locality
- •Use of real queries for evaluation



Empowered by Innovation

